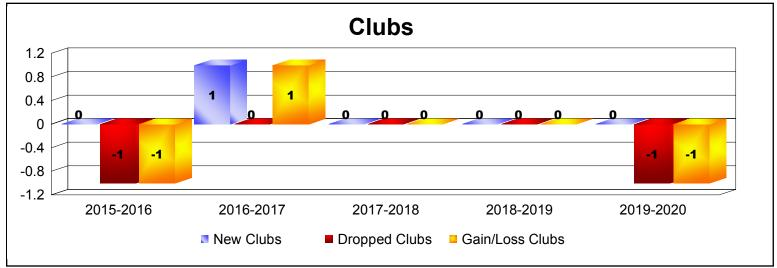
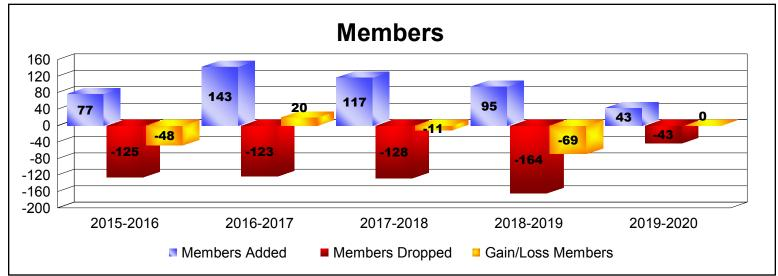
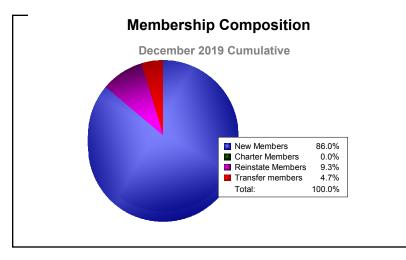
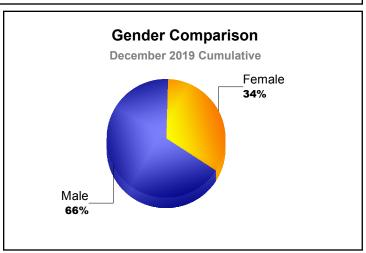
District 6 NE As of December 2019 Cumulative

Year	New Clubs	Dropped Clubs	Gain/ Loss Clubs	New Members	Charter Members	Reinstate Members	Transfer Members	Total Member Added	Total Members Dropped	Gain/ Loss Members
2015-2016	0	-1	-1	68	0	6	3	77	-125	-48
2016-2017	1	0	1	105	21	5	12	143	-123	20
2017-2018	0	0	0	100	0	14	3	117	-128	-11
2018-2019	0	0	0	80	1	14	0	95	-164	-69
2019-2020	0	-1	-1	37	0	4	2	43	-43	0
Average	0	0	0	78	4	9	4	95	-117	-22









MBR0065 Page 1 of 1 1/6/2020 4:35:19AM